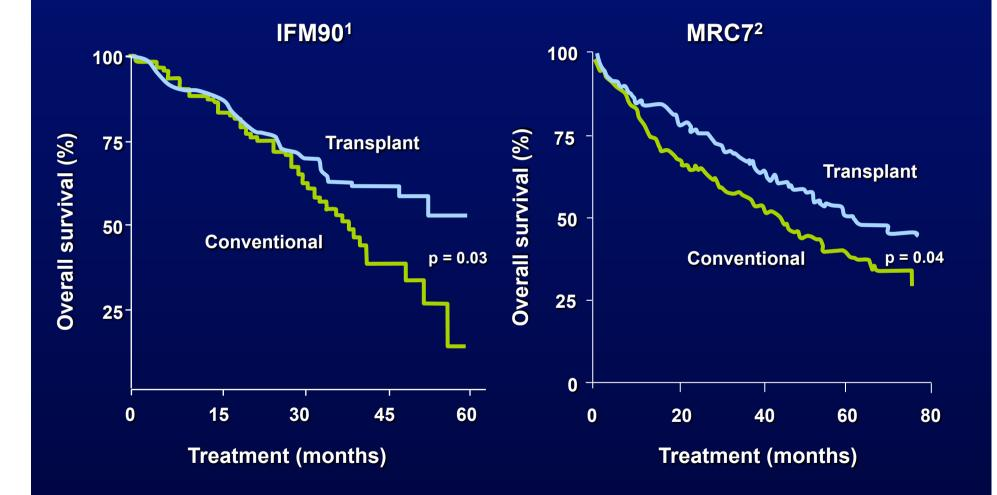


Mobilizzazione di cellule staminali emopoietiche "chemo free" nel Mieloma multiplo: è tempo di prime time ? Bologna, 16 Marzo 2017

Chemioterapia per la raccolta di cellule staminali nel Mieloma Multiplo: pros/cons

Roberto M. Lemoli Clinic of Hematology, Department of Internal Medicine (DiMI) University of Genoa, Italy

High-dose therapy in Multiple Myeloma

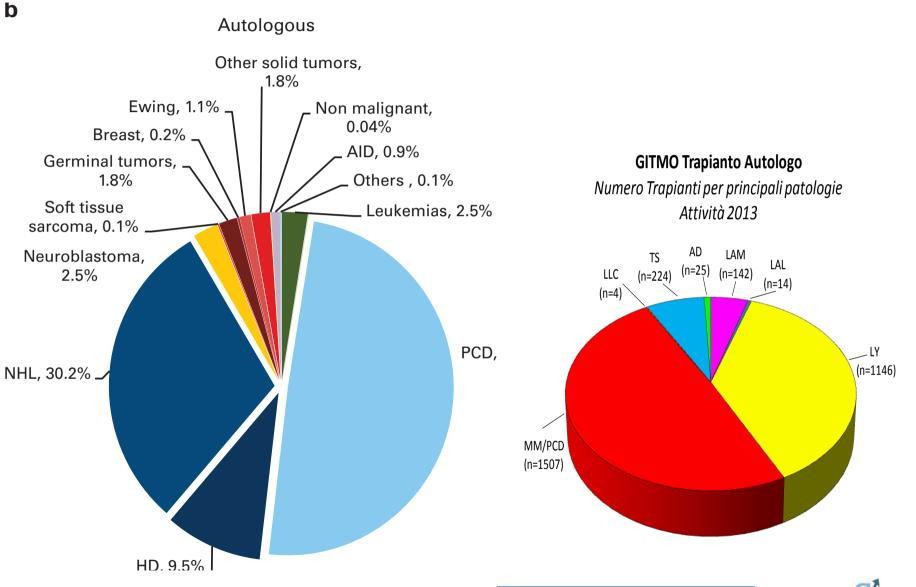


1. Attal M, et al. N Engl J Med. 1996;335:91.

2. Child JA, et al. N Engl J Med. 2003;348:1875.

Indications for ASCT in Europe in 2013

Bone Marrow Transplantation (2015), 1-7



DA VITA NASCE VITA: PROMUOVERE LA DONAZIONE DI CELLULE STAMINALI EMOPOIETICHE IN ITALI



Autologous SCT in Multiple Myeloma

- For Multiple Myeloma patients under the age of 65 treatment strategies include a maximum of 2 or 3 auto SCTs for upfront as well as for relapse treatment
- A major goal is therefore:

To mobilize sufficient stem cells to achieve prompt and durable hematopoietic reconstitution after high dose chemotherapy

Impact of CD34⁺ cell yield in Multiple Myeloma

Clear correlation between CD34⁺ cell dose and engraftment especially platelet engraftment ¹⁻⁶

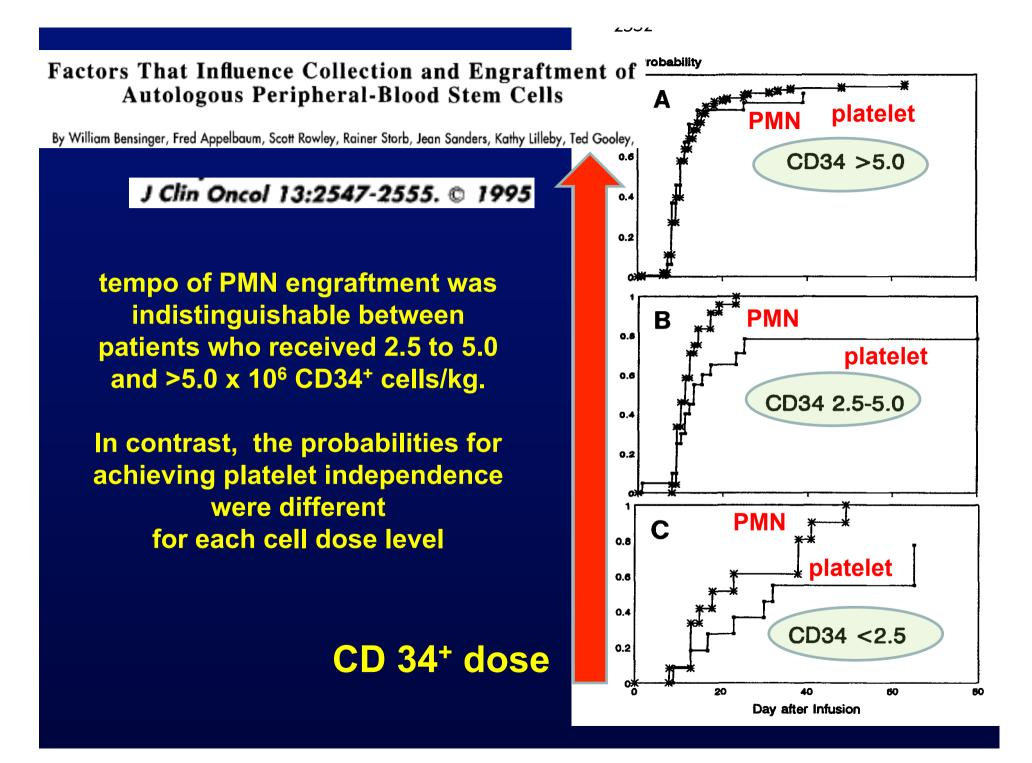
- Most studies showed optimal dose $\ge 5 \times 10^6 \text{ CD34}^+\text{cells/kg}$
- Most transplant centres recommended at least 2 x 10⁶ CD34⁺ cells/kg
- IMWG (International Myeloma Working Group) recommended: at least 4 x 10⁶ CD34⁺ cells/kg for transplantation and 8–10 x 10⁶ CD34⁺ cells/kg for tandem transplantation ⁷

1. Tricot et al. Blood. 1995 Jan 15;85(2):588-96. 2. Weaver CH et al. Blood. 1995 Nov 15;86(10):3961-9.

3. Ketterer N et al. Blood. 1998 May 1;91(9):3148-55. 4. Siena E et al. J Clin Oncol. 2000 Mar;18(6):1360-77.

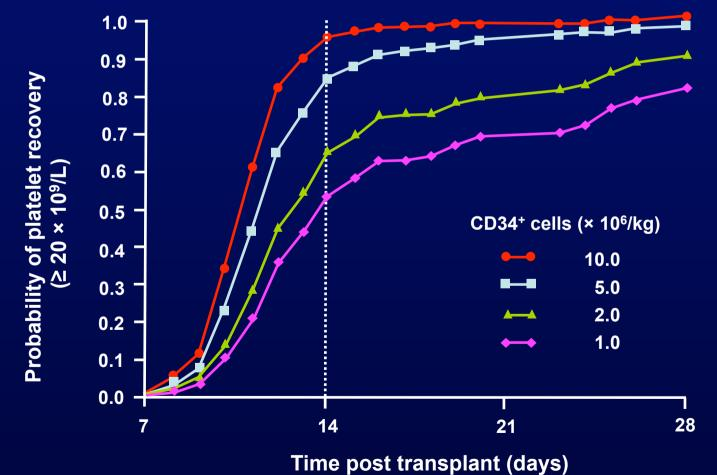
5. Allan DS et al. Bone Marrow Transplant. 2002 Jun;29(12):967-72. 6. Klaus J et al. Eur J Haematol. 2007 Jan;78(1):21-8.

7. Giralt C et al. Leukemia. 2009 Oct;23(10):1904-12.



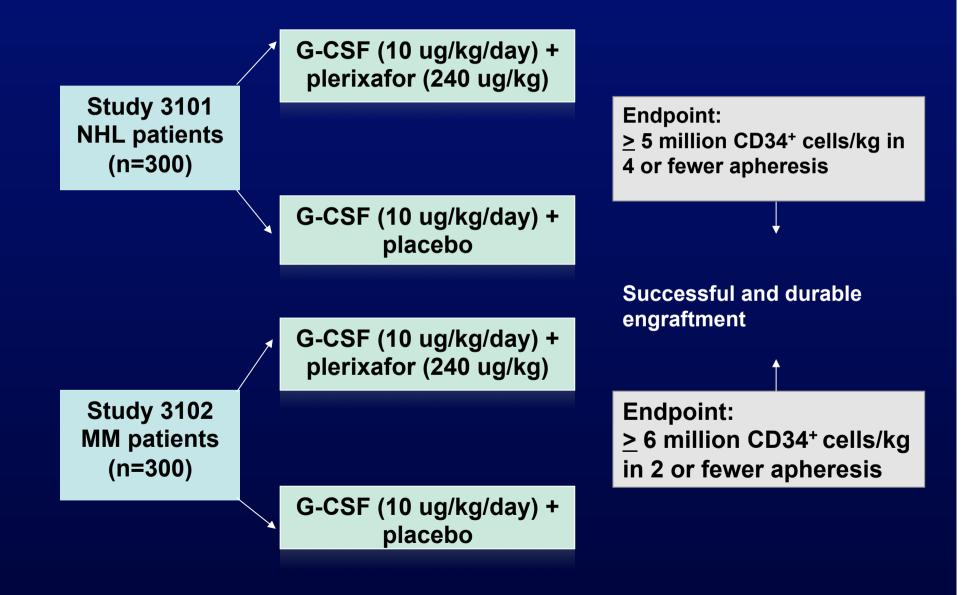
Relationship between transplanted dose and platelet recovery (to ≥ 20 × 10⁹ cells/L)

Cox proportional analysis



Siena et al. J Clin Oncol 2000;18:1360-77.

Plerixafor Phase III Trial – Study Design



Study 3102 MM patients (n=300)

blood 2009 Prepu

2009 113: 5720-5726 Prepublished online Apr 10, 2009; doi:10.1182/blood-2008-08-174946

Plerixafor and G-CSF versus placebo and G-CSF to mobilize hematopoietic stem cells for autologous stem cell transplantation in patients with multiple myeloma

John F. DiPersio, Edward A. Stadtmauer, Auayporn Nademanee, Ivana N. M. Micallef, Patrick J. Stiff, Jonathan L. Kaufman, Richard T. Maziarz, Chitra Hosing, Stefan Früehauf, Mitchell Horwitz, Dennis Cooper, Gary Bridger, Gary Calandra and for the 3102 Investigators

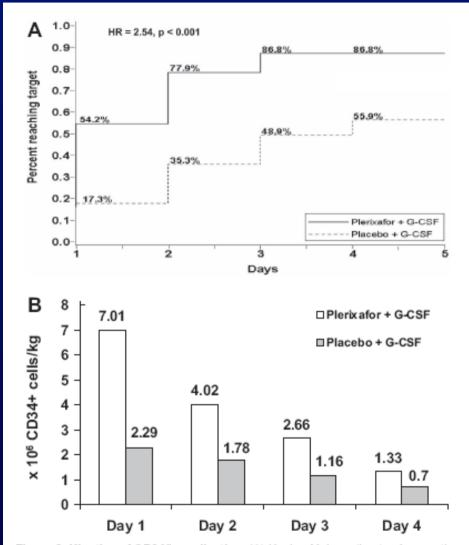


Figure 3. Kinetics of CD34/kg collection. (A) Kaplan-Meier estimate of proportion of patients reaching 6×10^6 or more CD34⁺ cells/kg. (B) Median CD34⁺ cells collected on each apheresis day.

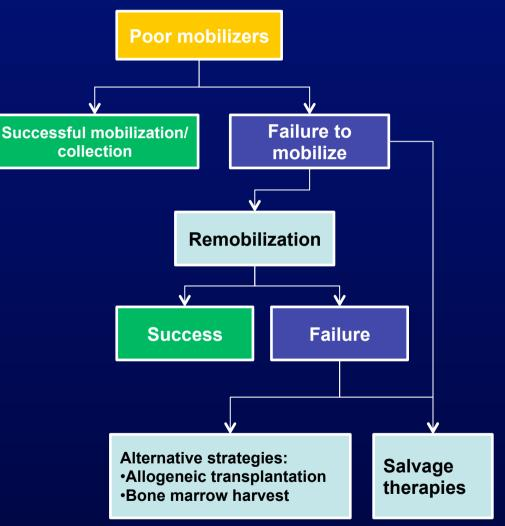
Efficacy (MM)

| | Plerixafor + G-CSF (n = 148) | Placebo + G-CSF (n = 154) | pa |
|---|---------------------------------|---------------------------------|---------|
| Primary endpoint ¹ Patients achieving ≥ 6 × 10 ⁶ CD34 ⁺ cells/kg in ≤ 2 days of apheresis, n (%) ¹ | 106 (71.6%) | 53 (34.4%) | < 0.001 |
| Secondary endpoint ¹ Patients achieving ≥ 6 × 10 ⁶ CD34 ⁺ cells/kg in ≤ 4 days of apheresis, n (%) ¹ | 112 (75.7%) | 79 (51.3%) | < 0.001 |
| Patients proceeding to transplant, n (%) ² | 142 (96.0%) | 136 (88.3%) | 0.014 |

a Estimate of treatment effect: *p* value assessed by Cochran-Mantel-Haenszel test, blocked by study centre, and Pearson chi-squared with similar results.

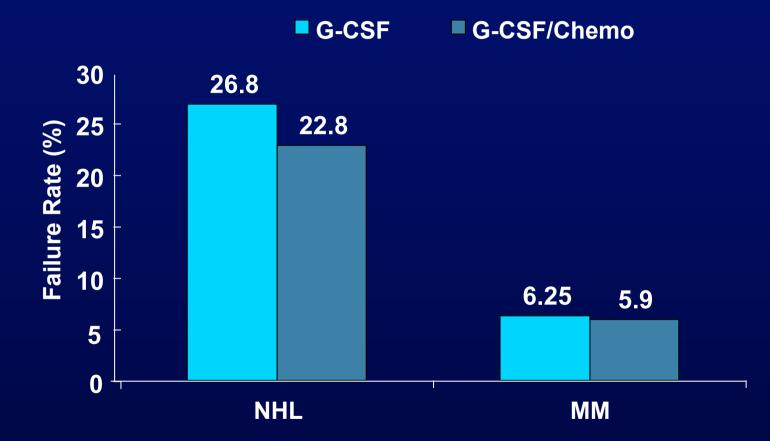
Failure to mobilize is detrimental to the patient and requires additional costs to manage

- Patients failing to mobilize require additional treatment which may include:
- Remobilization procedures. While some may be successful, some patients may still fail to collect targets after remobilization ^{1,2}
- Alternative procedures (allogeneic/ BMT) which are considered suboptimal relative to ASCT ^{2,3}
- Patients who are not suitable for further procedures may only receive salvage/ palliative care
- Failure to mobilize is costly due to the requirement for remobilizations or further treatment
- For example Van Agthoven⁴ estimated the cost of bone marrow harvest as ~ €19,000, versus ~ €15,000 for ASCT



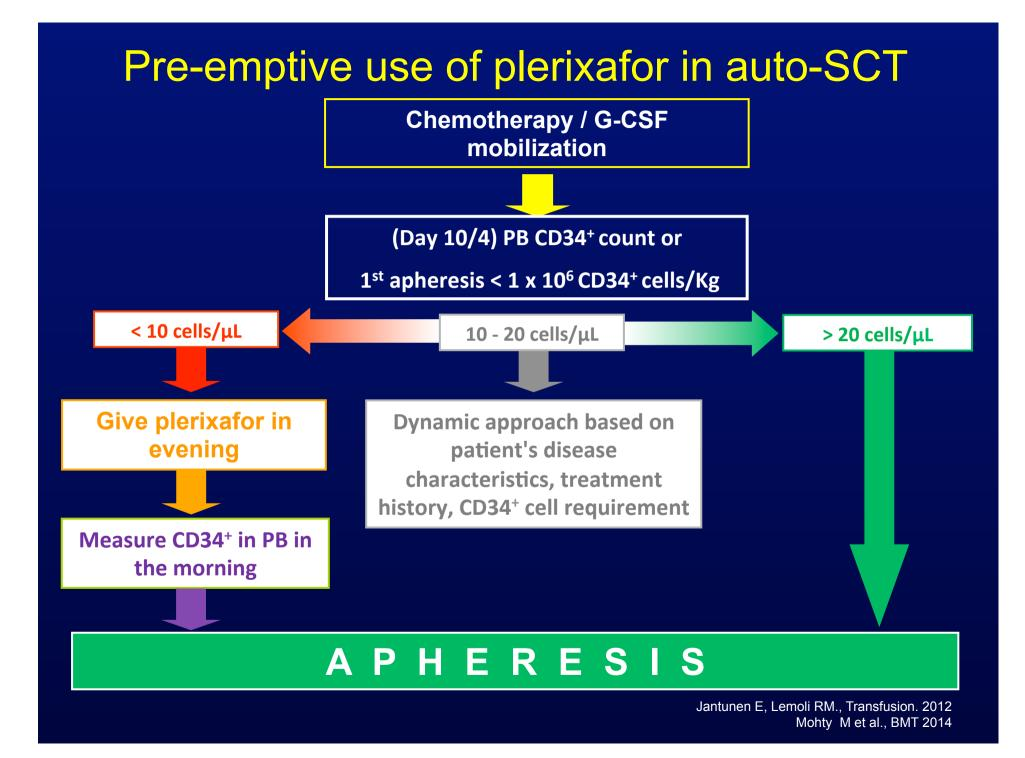
Pusic et al (2008) Biol Blood Marrow Transplant 14 (9):1045-1056.
 Jantunen E, Kvalheim G (2010) Eur J Haematol 85 (6):463-471.
 Jantunen E, Kuittinen T (2008) European journal of haematology 80 (4):287-295.
 Van Agthoven et al (2001) Eur J Cancer 37: 1781 - 1789

Failure Rates of G-CSF ± Chemotherapy Mobilization Regimens

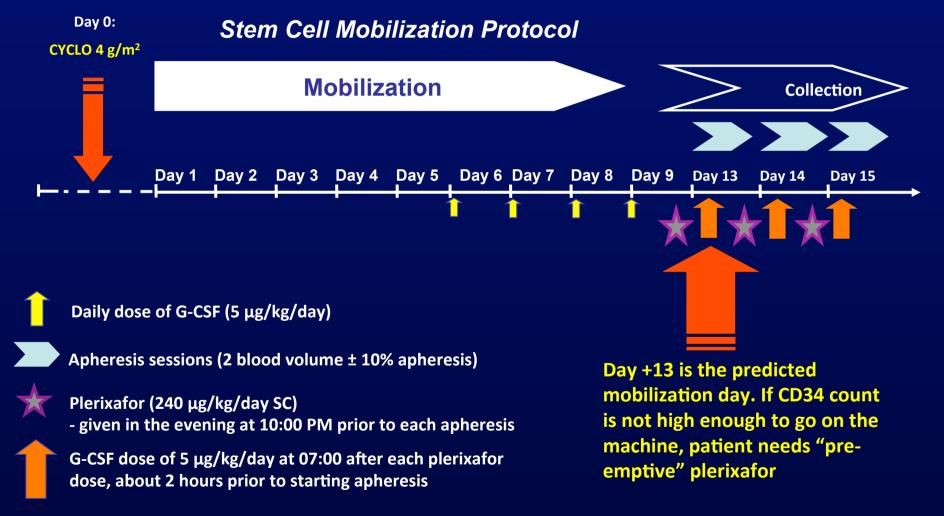


Chemo, chemotherapy; G-CSF, granulocyte colony stimulating factor; MM, multiple myeloma; NHL, non-Hodgkin's lymphoma.

Pusic et al. Biol Blood Marrow Transplant 2008;14:1045–1056.



"Pre-emptive" use of plerixafor after cyclophosphamide 4g/m²



Important issues associated with stem cell mobilization beside CD34⁺ cell yield in Multiple Myeloma

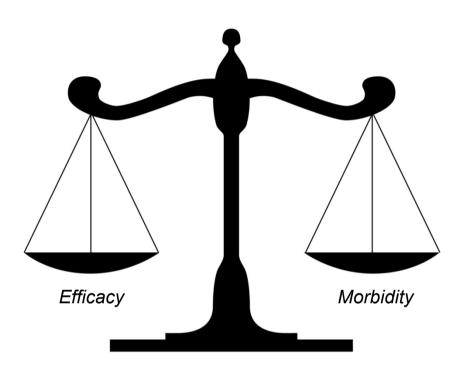
- Mobilization of clonal myeloma cells¹⁻⁴
- Collection technique⁵
- Higher number of lymphocytes and dendritic cells in apheresis product ⁶⁻¹¹
- Morbidity and use of financial resources
- Predictivity of mobilizing strategies
- Anti-tumor effect of chemotherapy (Cy¹², Eto, Bort)

- 3. Bourhis JH et al. Haematologica. 2007 Aug;92(8):1083-90.
- 4. Fruehauf S et al. Bone Marrow Transplant. 2010 Feb;45(2):269-75.
- 5. Moog R. Transfus Apher Sci. 2008 Jun;38(3):229-36.
- 6. Porrata LF et al. Leukemia. 2004 Jun;18(6):1085-92.
- 7. Hiwase DK et al. Biol Blood Marrow Transplant. 2008 Jan;14(1):116-24.
- 8. Atta EH et al. Am J Hematol. 2009 Jan;84(1):21-8.
- 9. Holtan SG et al. Clin Lymphoma Myeloma. 2007 Jan;7(4):315-8.
- 10. Gazitt Y et al. Stem Cells Dev. 2006 Apr;15(2):269-77.
- 11. Retting et al., 2009
- 12. Desikan KR et al. JCO 1998; 16: 1547-53

^{1.} Zhou P et al. Blood. 2003 Jul 15;102(2):477-9.

^{2.} Stewart AK et al. J Clin Oncol. 2001 Sep 1;19(17):3771-9.

Chemotherapy vs. steady state mobilization for the collection of HSC in Multiple Myeloma



Is the efficacy of both approaches similar? What are the differences in side effect profiles?

- Damon L. et al. BBMT 2006. Cy (6 gr/m²) or Eto (2 gr/m²): 71% response (17% CR-no stringent criteria). Patients proceeding to ASCT= 81% (5% did not due to toxicity). Three weeks cytopenia. TRM= 2.5%
- 2) Desikan RK. Et al. JCO 1998. Cy (6 gr/m²) vs G-CSF: Increased % hospitalization (100%, Cy), plt and rbc transfusion (86%, Cy), higher % FUO and documented infections. Similar efficacy (77% vs 82% pts achieved SC target). No difference for engraftment despite higher numbers of CD34⁺ cells in Cy group (approx 11x 10⁶/Kg vs 3 x 10⁶/Kg). Antitumor effect of Cy= 10% pts partial response.

International myeloma working group (IMWG) consensus statement and guidelines regarding the current status of stem cell collection and high-dose therapy for multiple myeloma and the role of plerixafor (AMD 3100)

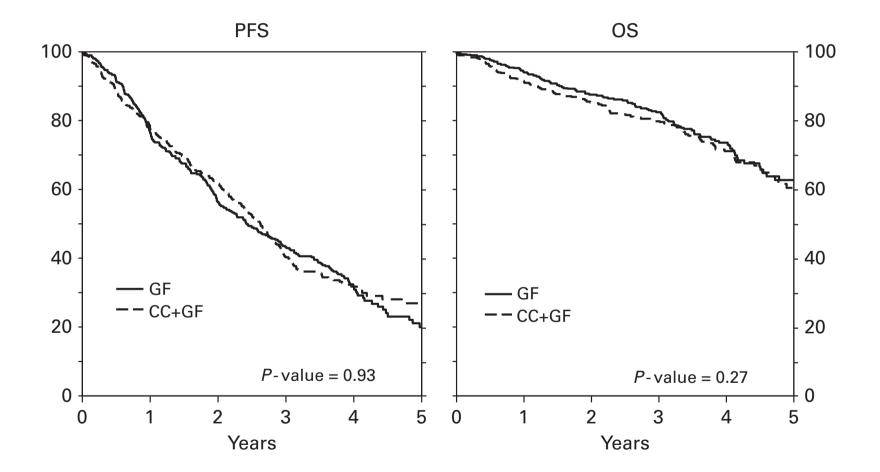
Leukemia (2009), 1–9 © 2009 Macmillan Publishers

S Giralt¹, EA Stadtmauer², JL Harousseau³, A Palumbo⁴, W Bensinger⁵, RL Comenzo⁶, S Kumar⁷, NC Munshi⁸, A Dispenzieri⁷, R Kyle⁷, G Merlini⁹, J San Miguel¹⁰, H Ludwig¹¹, R Hajek¹², S Jagannath¹³, J Blade¹⁴, S Lonial¹⁵, MA Dimopoulos¹⁶, H Einsele¹⁷, B Barlogie¹⁸, KC Anderson⁸, M Gertz⁷, M Attal¹⁹, P Tosi²⁰, P Sonneveld²¹, M Boccadoro⁴, G Morgan²², O Sezer²³, MV Mateos¹⁰, M Cavo²⁴, D Joshua²⁵, I Turesson²⁶, W Chen²⁷, K Shimizu²⁸, R Powles²⁹, PG Richardson⁸, R Niesvizky³⁰, SV Rajkumar⁷ and BGM Durie³¹ on behalf of the IMWG³²

| Strategy | Frequency used | Pros | Cons | Comments |
|--|--|---|---|---|
| Single agent filgrastim | Most common | Ease of use Cost Effective >80% of time Minimal toxicity Predictable | Only moderate CD34 yield No anti-myeloma effect | Current gold standard |
| Cyclophosphamide plus filgrastim | Most common chemomobilization used | Predictability Overcomes lenalidomide stem cell effect Well tolerated Predictable | Cytopenias and infectious complications Adds costs Minimal anti-myeloma effect Resource utilization | Doses over 4 g/m ² associated with more toxicity without clear clinical benefit |
| Combination chemotherapy plus filgrastim | In some selected centers or for patients with high tumor burden | Disease control In vivo purging | Toxicity Cytopenias and infectious complications Cost and delays in eventual transplantation | DTPACE and modified CVAD commonly used. No comparative trials |
| Combination growth factors | Filgrastim and GMCSF explored now rarely used | Theoretical improvement in graft composition | Costs GMCSF not available in Europe | No proven benefit |

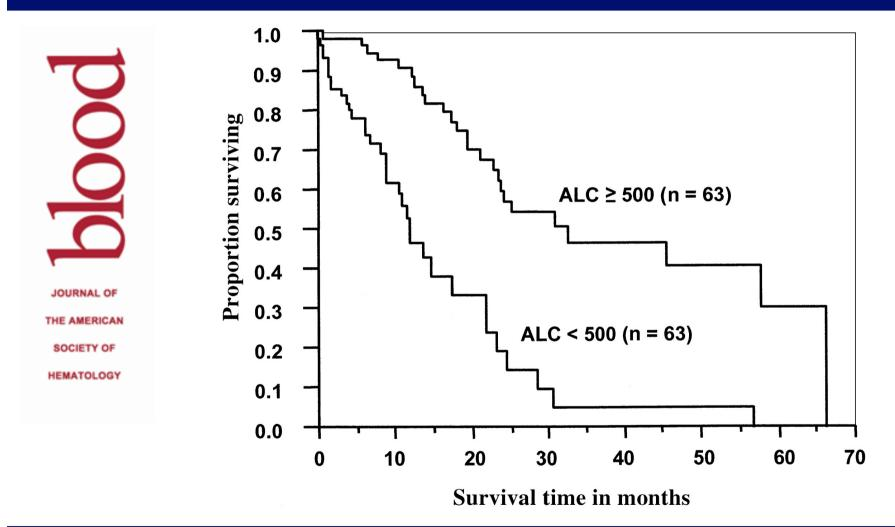
Table 2 Pros and Cons of commonly used mobilization strategies in patients with myeloma

Adjusted probability of PFS and OS according to the method of mobilization.



CC-GF versus GF-only mobilization in myeloma GL Uy *et al*

Overall survival of 126 patients with multiple myeloma as a function of ALC recovery at day 15 after ASCT. Median overall survival time for patients with an ALC greater than or equal to 500 cells/µL was 33 months versus 12 months for patients with an ALC less than 500 cells/µL (P < .0001).



Multiple Myeloma cell mobilization and positive selection of CD34⁺ HSC for tumor cell purging

CD34 OR S313 POSITIVE CELLS SELECTION BY AVIDIN-BIOTIN IMMUNOADSORPTION

C. TASSI, A. FORTUNA, A. BONTADINI, R. M. LEMOLI, M. GOBBI*, P.L. TAZZARI**

HAEMATOLOGICA

Vol. 76 - Supplement No. 1 - March 1991

blood

1996 87: 1625-1634

Concomitant mobilization of plasma cells and hematopoietic progenitors into peripheral blood of multiple myeloma patients: positive selection and transplantation of enriched CD34+ cells to remove circulating tumor cells

RM Lemoli, A Fortuna, MR Motta, S Rizzi, V Giudice, A Nannetti, G Martinelli, M Cavo, M Amabile, S Mangianti, M Fogli, R Conte and S Tura

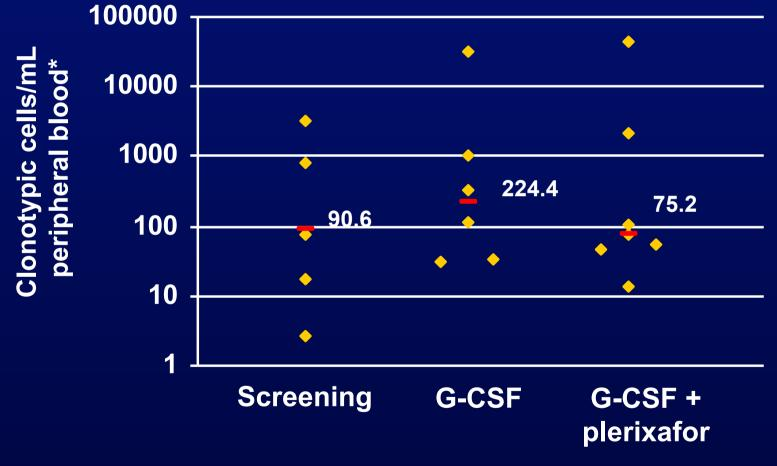
blood

2000 95: 2234-2239

Engraftment, clinical, and molecular follow-up of patients with multiple myeloma who were reinfused with highly purified CD34+ cells to support single or tandem high-dose chemotherapy

Roberto M. Lemoli, Giovanni Martinelli, Elena Zamagni, Maria Rosa Motta, Simonetta Rizzi, Carolina Terragna, Roberto Rondelli, Sonia Ronconi, Antonio Curti, Francesca Bonifazi, Sante Tura and Michele Cavo

Are tumor cells mobilized after plerixafor administration?



* Detection by quantitative allele-specific oligonucleotide (ASO)-PCR

Chemotherapy vs. steady state mobilization for the collection of HSC in Multiple Myeloma



